


TITAN MACHINERY

NASDAQ: TITN Titan Machinery Inc.

Fundamental Analysis





Disclaimer

This content by The Globetrotting Investor is in no way a solicitation or offer to sell securities or investment advisory services. The Globetrotting Investor is not intended to be a source for professional advice. Our content is intended to be used and must be used for informational purposes only and this is not a place for giving or receiving financial advice, advice concerning investment decisions or tax or legal advice. It is very important to do your analysis before making any investment based on your circumstances. Readers should always seek the advice of a qualified professional before making any investment decisions.

The Globetrotting Investor is a content aggregator and educational forum for analysing, learning and discussing general and generic information related to stocks, investments and strategies. No content constitutes or should be understood as constituting a recommendation to enter into any securities transactions or to engage in any of the investment strategies presented in our site content. We do not provide personalised recommendations or views as to whether a stock or investment approach is suited to the financial needs of a specific individual.

All information throughout this content is obtained from sources which The Globetrotting Investor believes are reliable, but that does not warrant or guarantee the timeliness or accuracy of the information. We have no access to non-public information about publicly traded companies.

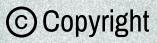
Nothing in this content should be interpreted to state or imply that past results are an indication of future performance. Neither The Globetrotting Investor nor our information providers shall be liable for any errors or inaccuracies, regardless of cause.

This content may include forward-looking statements. All statements other than statements of historical fact are forward-looking statements (including words such as "may", "will", "should", "anticipate", "estimate", "expect" and "believe"). Although The Globetrotting Investor believe that the expectations reflected in such forward-looking statements are reasonable, we can give no assurance that such expectations will prove to be correct. Various factors could cause actual results or performance to differ materially from those discussed in such forward-looking statements.

The investment return will fluctuate with market conditions. Views regarding the economy, securities markets or other specialized areas, like all predictors of future events, cannot be guaranteed to be accurate and may result in economic loss to the investor.

There are no guarantees, expressed or implied, as to accuracy, completeness, or results obtained from any information presented in this content.







Introduction

GICS Sector: Industrials Sub-Industry: Industrial Distribution

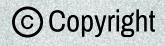


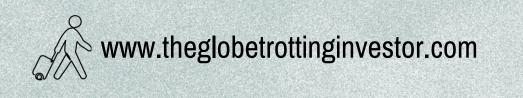
CEO: David Meyer Tenure: 43.8 years Titan Machinery Inc.'s management team has an average tenure of 8.3 years. It is considered experienced.

Source of revenue:

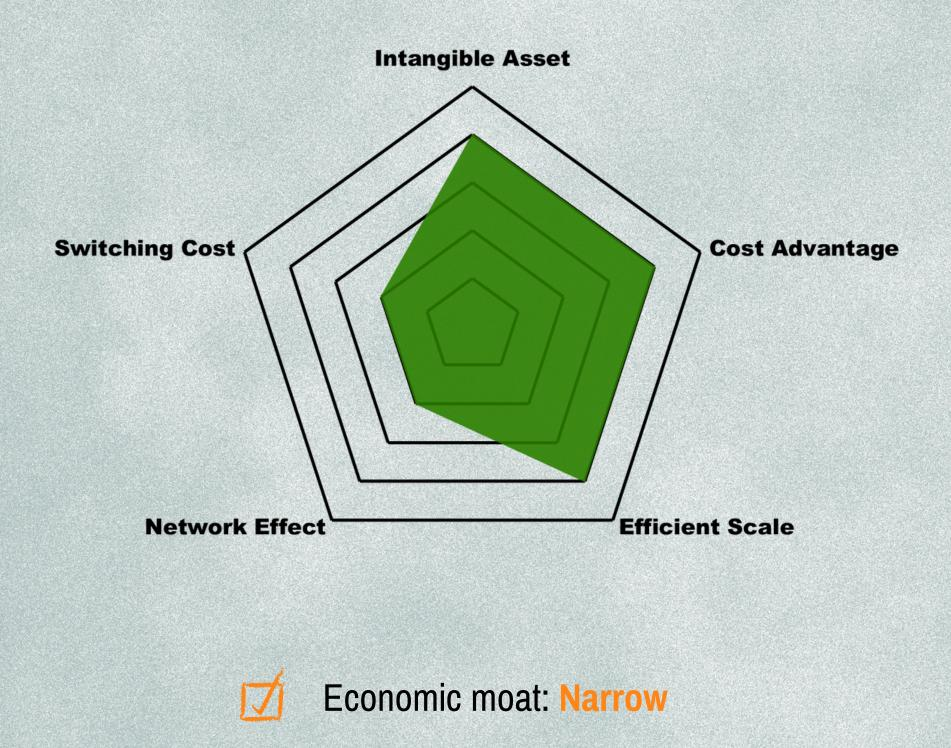
- Titan Machinery Inc. owns and operates a network of full-service agricultural and construction equipment stores in the United States and Europe. The company has been an authorised dealer of CNH Industrial N.V.
- In addition to the CNH Industrial brands, the company sell, and services equipment made by a variety of other manufacturers.
- Titan Machinery operates in three reportable segments: Agriculture, **Construction and International**
- Within each segment, the company engages in four principal business activities:
 - new and used equipment sales;
 - parts sales;
 - equipment repair and maintenance services; and
 - equipment rental and other activities.







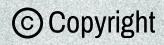
Economic Moat



There are many ways to identify a company's economic moat, but I focus on the above 5 types. The rating is purely subjective, and it is based on my in-depth understanding and analysis of the company.



The Globetrotting Investor Ben, MBA | Value Investing






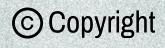
Performance


Revenue growing YoY for the past 5 years consistently? Net income growing YoY for the past 5 years consistently? Cash flow from operating activities growing YoY for the past 5 years consistently? Free cash flow is positive for the past 5 years? Gross margin % is consistent/ growing for the past 5 years?

EPS growing for the past 5 years?



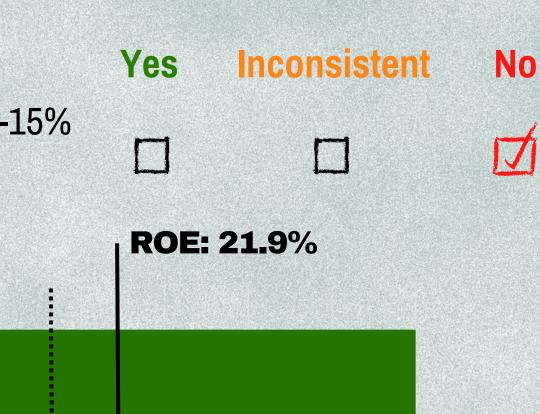


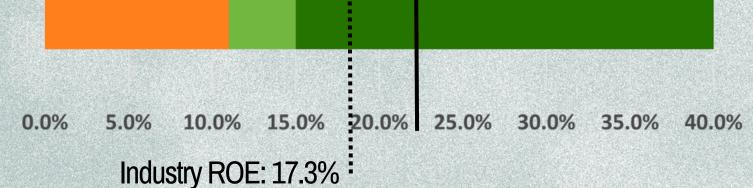





Performance

ROE is consistently at 12%-15% YoY for the past 5 years?





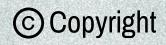



 ROIC
 WACC

 11.10%
 8.30%

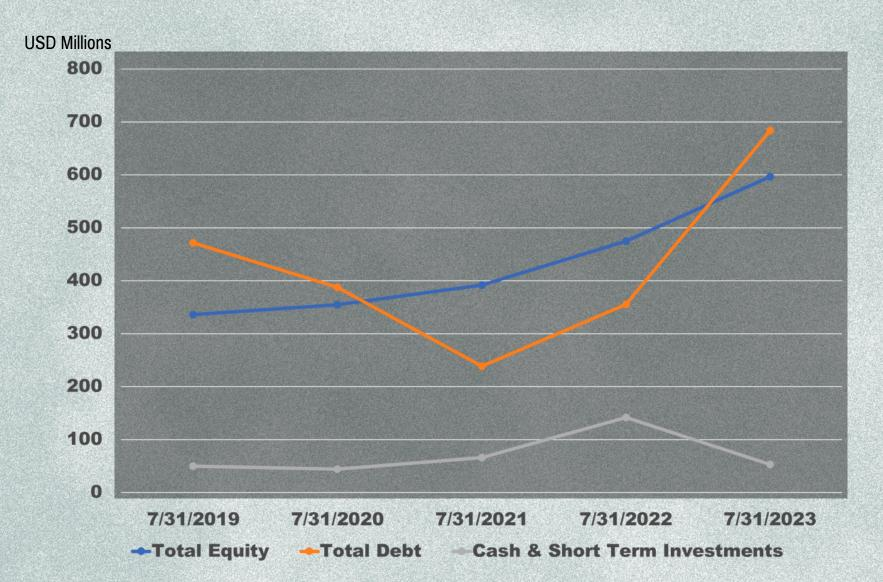


The Globetrotting Investor Ben, MBA | Value Investing



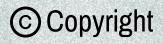



Financial Health



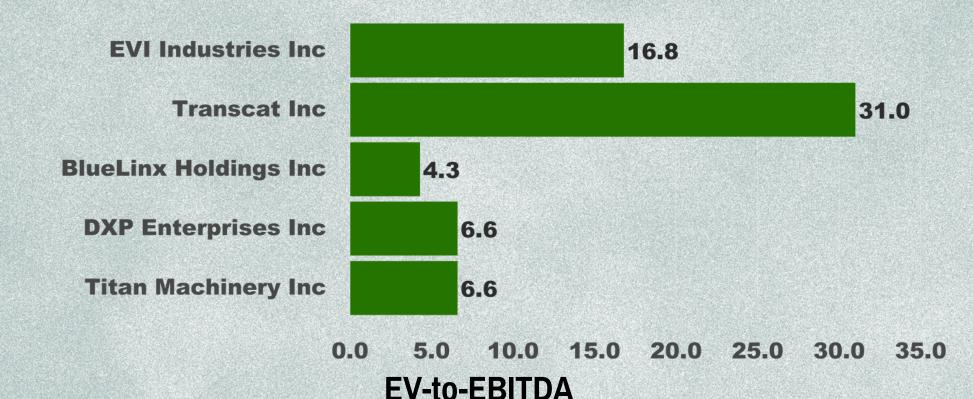
- Current Ratio: 1.5
- Debt-to-EBITDA: 3.8
- Interest Coverage: 16.0
- Debt Servicing Ratio: 7.9%

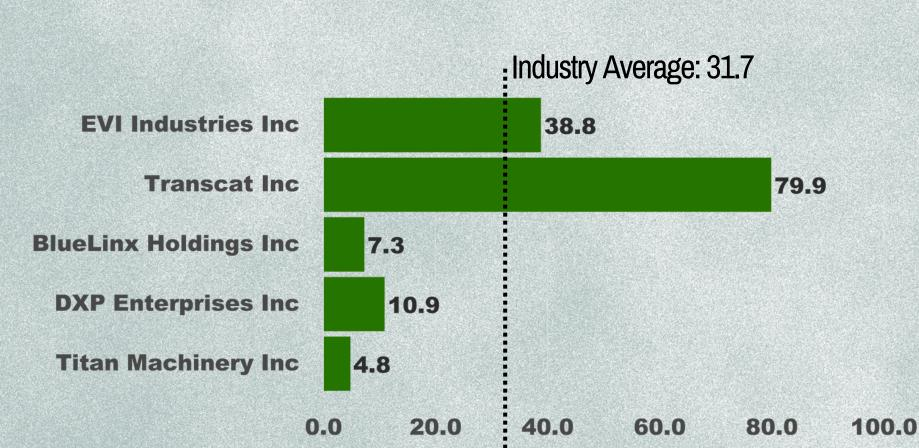
The Globetrotting Investor Ben, MBA | Value Investing





Relative Valuation





Price-to-earnings



The Globetrotting Investor Ben, MBA | Value Investing

© Copyright



Intrinsic Valuation

Estimated intrinsic value: \$6.28

Value is calculated using discounted cash flow method (taking into account their cash and debt) and scenario planning. Average free cash flow used: USD\$55M Projected growth rate: 7% - 8% Beta: 1.7 Discount rate: 11.5% Date of calculation: 8 Nov 2023

Estimated intrinsic value of Titan Machinery Inc.

\$6.28 ^{\$23.04}

3.04 \$47.87 \$47.87

Uncertainty: High

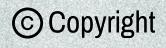
50% Margin of Safety

Price range after the margin of safety

<\$3.00

Visit my website to learn more.





The Globetrotting Investor

WANT MORE OF SUCH ANALYSIS?

- www.theglobetrottinginvestor.com
- /theglobetrottinginvestor
- atheglobetrottinginvestor
- @InvestwithTGI

0

- /theglobetrottinginvestor
- /theglobetrottinginvestor
-) (@theglobetrottinginvestor



